#### **OPPORTUNITIES FOR HTE/ HTM STUDENTS**

\* Interactive Technology (Promethean Boards, IPads, Laptops) \* Measures of Academic Progress (MAP) \* Balanced Literacy Program \* Integrated Character Education Classroom Guidance \* Academically and Artistically Gifted and Talented Program (grades 3-8) \* Montessori (4K-3<sup>rd</sup> grade) \* Tutorial Programs \* D.A.R.E. \* Service Learning Projects \* Academy (Response To Intervention) \* STEM \* Volunteer Program \* Bully Prevention Program \* Fine Arts Opportunities \* CDEP \* Check & Connect

\* Joe Adair Science Center \* Study Island/Reading Eggs/Reading Eggspress \* Student Council/ Library Cadets \* Archery Teams \* Earthshine \* Barrier Island \* Parent Portal \* Parent Nights \* Mentors \* Athletics \* CHAMPS Program \* After School Academic Assistance \* Health Initiative \* School Dances \* National Junior Honor Society \* Community Service \* Career Classes \* Book Club \* Academic Team \* Lego Robotics Team \* FCA \* GEAR-UP

#### SPECIAL EVENTS

- \* Open House \* S.C. Day \* Veterans Day Program \* Field Day \* Red Ribbon Week \* Arts Day \* Educational Assemblies \* Morning Muffins with Parents/Grandparents \* Book Fairs \* Parent Involvement - "Be There" Campaign \* Academic Family Nights \* International Literacy Day \* Career Day \* Walk to School Day \*March of Dimes
- \* Kaleidoscope of the Arts \* First Grade Community Helpers Gallery \* 3<sup>rd</sup> Grade EnViro Team \* 5<sup>th</sup> to the Future \* Relay for Life \* Band, Strings and Chorus Concerts \* Career Fair \* Talent Show \* Hoops for Heart \* Christmas Sponsor \* Fine Arts Expo \* Wounded Warrior Walk \*Cultural Awareness \* Books for Ghana \* 6<sup>th</sup> For Success

### STUDENT RECOGNITIONS

\* Quarterly Awards Program \* District Superintendent's \* Duke Talent Identification Writing Award \* Principal's Writing Program \* Woodman of the World \* Kiwanis Terrific Kid \* Student of the Month History \* Perfect Attendance \* Becky Bostic Citizenship \* Awards Day \* Joseph Dennie Citzenship \* Robert Moon Good \* S.C. Junior Scholar \* School Honor Roll Citizenship \* Maria Taylor Handwriting \* John K. Hendricks, Jr. Good \* Principal's Honor Roll Citizenship Award \* Tom Stoddard Algebra Awards \* District Superintendent's \* Patriot's Pen Essay Writing Award



## STAFF SUPPORT

Guidance Counselors Instructional Coaches School Nurse School Resource Officer Behavior Interventionist Mental Health Counselor EL Instructor Career Development Facilitator (GEAR-UP) College Support Specialist

### 2014-2015 SCHOOL IMPROVEMENT COUNCIL

Clarence Adkins Mary Ann Crouch Amanda Dixon Mary Fortune Gayle Hocker Bart Huffman


Virginia Huffman Nichole Hunt Terri Ivie Aimee Lollis Lara Powers Grant Ramsey






## **State Championship Participants**

- Academic Challenge Team •
- **FLL Robotics Team** •
- Archery Teams (Grades 4-5, Grades 6-8)





# Hickory Tavern Elementary/Middle School

## 2014-2015 REPORT TO THE PEOPLE

*"Excellence For Each"* Child Every Day"



# "Beyond Excellence...The Journey Continues"

### **Vision Statement**

Hickory Tavern Elementary/Middle School will be a system of excellence and equity in educational practices for each learner.

### **Mission Statement**

The Mission of Hickory Tavern Elementary/Middle School is to create a community of learners who are responsible and productive citizens.

#### Hickory Tavern Elementary/Middle School

District Accreditation by AdvancED Principal: Mary Ann Crouch Assistant Principal: Russell Scott 163 Neely Ferry Road Gray Court, SC 29645 (864) 575-2126 www.laurens55.org



### **Belief Statements**


We believe that...

- · Children are our most valuable resource.
- Every individual can learn and can be successful.
- Every individual can make a valuable contribution to society.
- The total education of our children is the shared responsibility of our students, parents, schools, community, and government.
- The family is the primary influence in the development of an individual.
- · A diversified education strengthens individuals and society.
- Every individual deserves to be treated with dignity, fairness, and respect.
- Each individual has different needs and deserves equal opportunities for success in learning.
- Excellence is achievable through high expectations and continuous improvement.
- All students have the right to learn in a safe, clean, and comfortable environment.
- · Learning is a life-long process.
- All students deserve a relevant and challenging education that prepares them for the future.
- All system decisions should be based on data and meet the needs of our students.

### **Expectations**

We expect...

- Dignity and respect to be shown to all individuals.
- Everyone to accept responsibility for maintaining a safe, clean, and orderly environment to optimize learning.
- Our school to provide a rigorous and relevant curriculum based on best practices for each learner.
- All staff to make every moment matter in order to provide each learner with exceptional educational opportunities.





### Student Achievement Goals

- Continue to increase the number of students (grades 3-8) scoring Met and Exemplary as measured by the PASS.
- Continue to increase the number of students (K-8) scoring at or above grade text level on the Dominie.
- Continue to increase the number of students (K-8) scoring at or above the 50<sup>th</sup> percentile on Measures of Academic Progress (MAP) in the areas of Reading, Language Usage, and Math.
- Narrow the achievement gap within the subgroups.
- Provide Response to Intervention initiatives for at-risk students.
- Integrate technology into classroom instruction.
- Improve technology opportunities for students.
- Improve staff and student daily attendance.
- Enhance school climate through Character Education, Guidance, Visual and Performing Arts, Physical Education/Health and Safety.
- Increase the percentage of parents/guardians who participate in parent/teacher conferences or other parent involvement activities.
- Incorporate Best Practice strategies.
- Differentiate instruction.





## 2014 PASS Percentage of Students with Met or Exemplary Rating

Grade 3:	HTE	<b>District</b>	State
Reading	77.3	71.5	78.9
Writing	77.6	75.3	78.1
Math	74.2	68.7	71.6
Science	75.8	58.4	63.5
Social Studies	87.9	79.2	77.2
Grade 4:	HTE	District	State
Reading	84.5	75.2	76.6
Writing	87.3	76.2	77.1
Math	69.0	72.6	75.4
Science	69.0	70.0	69.9
Social Studies	85.9	79.3	83.7
Grade 5:	HTE	District	State
Reading	91.3	80.3	80.1
Writing	88.4	79.2	80.8
Math	87.0	74.8	75.5
Science	74.3	67.0	68.4
Social Studies	83.3	69.7	72.0
Social Statics	00.0	0).1	72.0
Canda (c	HTM	District	<u>State</u>
Grade 6: Reading	78.1	67.7	<u>69.3</u>
Reading			
	78.1	67.7	69.3
Reading Writing	78.1 80.0	67.7 72.1	69.3 74.3
Reading Writing Math	78.1 80.0 66.7	67.7 72.1 60.5	69.3 74.3 67.7
Reading Writing Math Science	78.1 80.0 66.7 81.8	67.7 72.1 60.5 65.5	69.3 74.3 67.7 65.7
Reading Writing Math Science Social Studies	78.1 80.0 66.7 81.8 80.0	67.7 72.1 60.5 65.5 67.0	69.3 74.3 67.7 65.7 79.3
Reading Writing Math Science Social Studies <u>Grade 7:</u>	78.1 80.0 66.7 81.8	67.7 72.1 60.5 65.5	69.3 74.3 67.7 65.7
Reading Writing Math Science Social Studies <u>Grade 7:</u> Reading	78.1 80.0 66.7 81.8 80.0 HTM	67.7 72.1 60.5 65.5 67.0 District	69.3 74.3 67.7 65.7 79.3 <u>State</u>
Reading Writing Math Science Social Studies <u>Grade 7:</u>	78.1 80.0 66.7 81.8 80.0 <u>HTM</u> 65.9	67.7 72.1 60.5 65.5 67.0 <u>District</u> 63.7	69.3 74.3 67.7 65.7 79.3 <u>State</u> 68.1
Reading Writing Math Science Social Studies <u>Grade 7:</u> Reading Writing	78.1 80.0 66.7 81.8 80.0 <u>HTM</u> 65.9 72.9	67.7 72.1 60.5 65.5 67.0 <b>District</b> 63.7 69.5	69.3 74.3 67.7 65.7 79.3 <u>State</u> 68.1 73.7
Reading Writing Math Science Social Studies <u>Grade 7:</u> Reading Writing Math	78.1 80.0 66.7 81.8 80.0 <u><b>HTM</b></u> 65.9 72.9 67.1	67.7 72.1 60.5 65.5 67.0 <b>District</b> 63.7 69.5 60.8	69.3 74.3 67.7 65.7 79.3 <u>State</u> 68.1 73.7 69.1
Reading Writing Math Science Social Studies <u>Grade 7:</u> Reading Writing Math Science	78.1 80.0 66.7 81.8 80.0 <u><b>HTM</b></u> 65.9 72.9 67.1 78.8	67.7   72.1   60.5   65.5   67.0       District   63.7   69.5   60.8   68.0	69.3 74.3 67.7 65.7 79.3 <u>State</u> 68.1 73.7 69.1 73.5
Reading Writing Math Science Social Studies <u>Grade 7:</u> Reading Writing Math Science	78.1 80.0 66.7 81.8 80.0 <u><b>HTM</b></u> 65.9 72.9 67.1 78.8	67.7   72.1   60.5   65.5   67.0       District   63.7   69.5   60.8   68.0   66.3	69.3 74.3 67.7 65.7 79.3 <u>State</u> 68.1 73.7 69.1 73.5 67.4
Reading Writing Math Science Social Studies Grade 7: Reading Writing Math Science Social Studies Grade 8:	78.1 80.0 66.7 81.8 80.0 <b>HTM</b> 65.9 72.9 67.1 78.8 81.2	67.7   72.1   60.5   65.5   67.0       District   63.7   69.5   60.8   68.0	69.3 74.3 67.7 65.7 79.3 <u>State</u> 68.1 73.7 69.1 73.5
Reading Writing Math Science Social Studies Grade 7: Reading Writing Math Science Social Studies	78.1 80.0 66.7 81.8 80.0 <b>HTM</b> 65.9 72.9 67.1 78.8 81.2 <b>HTM</b>	67.7   72.1   60.5   65.5   67.0       District   63.7   69.5   60.8   68.0   66.3	69.3 74.3 67.7 65.7 79.3 <u>State</u> 68.1 73.7 69.1 73.5 67.4 <u>State</u>
Reading Writing Math Science Social Studies Grade 7: Reading Writing Math Science Social Studies Grade 8: Reading	78.1   80.0   66.7   81.8   80.0 <b>HTM</b> 65.9   72.9   67.1   78.8   81.2	67.7   72.1   60.5   65.5   67.0       District   63.7   69.5   60.8   68.0   66.3	69.3 74.3 67.7 65.7 79.3 <u>State</u> 68.1 73.7 69.1 73.5 67.4 <u>State</u> 67.3
Reading Writing Math Science Social Studies Grade 7: Reading Writing Math Science Social Studies Grade 8: Reading Writing Writing	78.1   80.0   66.7   81.8   80.0 <b>HTM</b> 65.9   72.9   67.1   78.8   81.2	67.7   72.1   60.5   65.5   67.0       District   63.7   69.5   60.8   68.0   66.3	69.3 74.3 67.7 65.7 79.3 <u>State</u> 68.1 73.7 69.1 73.5 67.4 <u>State</u> 67.3 72.4
Reading Writing Math Science Social Studies Grade 7: Reading Writing Math Science Social Studies Grade 8: Reading Writing Math	78.1   80.0   66.7   81.8   80.0 <u>HTM</u> 65.9   72.9   67.1   78.8   81.2	67.7   72.1   60.5   65.5   67.0       District   63.7   69.5   60.8   68.0   66.3	69.3 74.3 67.7 65.7 79.3 <u>State</u> 68.1 73.7 69.1 73.5 67.4 <u>State</u> 67.3 72.4 69.6

2009-2014 – Hickory Tavern Elementary/Middle School has received Palmetto Gold and Palmetto Silver Awards for General Performance and Closing the Achievement Gap.