

OUR MISSION STATEMENT

In collaboration with our community, Lewisville Middle School provides world class skills and knowledge to be college and career ready!





- An academic core that is aligned to what students know, understand, and need to know to succeed in college-preparatory English, math, and science
- ❖ A belief that all students matter
- High expectations and a system of extra help for students
- Classroom practices that engage students in their learning
- A Team approach where teachers plan, develop, collaborate to benefit students
- Support from parents
- Qualified teachers who know academic content and how to teach young adolescents
- Continuous use of data to review and revisit school and classroom practices
- Use of technology for learning to improve students' knowledge and skills
- Strong leadership who participates with teachers in planning and implementing research-based improvements

LEWISVILLE MIDDLE SCHOOL

A Beautiful Institute of Learning



Lewisville Middle School 3595 Lancaster Highway Richburg, SC 29729 (803) 789-5858

http://chester.lms.schooldesk.net/

Brian Edmond, Principal Stephanie Barber, Assistant Principal

OUR MOTTO:
"WORLD CLASS SCHOLARS
READY TO ROAR!"



ATHLETICS

- Basketball
- Cheerleading
- > Football
- JV Baseball
- Softball
- Soccer (Boys & Girls)
- Volleyball




ELECTIVE OPPORTUNITIES

Art
Band
Chorus
Project Lead the Way
Health
Keyboarding
Physical Education
Pro Team



STUDENT ACTIVITIES

- Concerts
- Assemblies
- Dances
- Community Service Projects
- Field Day
- Field Trips
- Lion Behavior Celebrations
- Multicultural Celebrations
- Various Student Clubs
- Spirit Week
- Spelling Bee
- Tutoring
- Awards and Recognition




STUDENT CLUBS AND ORGANIZATIONS

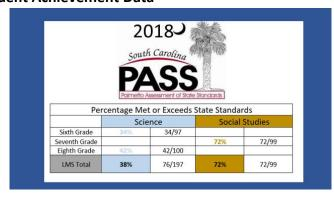
- Academic Challenge Team
- Classy Girls Club
- GITI Engineering Cohort
- FCA (Fellowship of Christian Athletes)
- Jr. Beta Club
- Robotics Team
- Student Council
- Team Read
- Heart & Sole Running Club
- Art Club
- Mentoring Matters



Lewisville Middle School Student Achievement Data



		5 th Gra	ide ELA 8	& M	ath SC	READY		
Levels-ELA	# of Studer	% of nts Students	Levels-ELA Reading	# of Studer	% of nts Students	Levels- Mathematic	# of S Stude	% of nts Student:
Exceeds	24	22%	Exceeds	24	22%	Exceeds	25	23%
Meet	14	13%	Meet	19	18%	Meet	17	16%
Approaches	31	29%	Approaches	29	27%	Approaches	31	29%
Does Not Meet	31	29%	Does Not Meet	36	33%	Does Not Meet	35	32%



5th Grade Social Studies SC PASS xemplary 5 9%% 7% xemplary 4 43% 25 25% Not Met 2 16%



- Column Legend

 A) Number of Student Tested

 B) Percentage of Student Soring "Does Not Meet Expectations"

 B) Percentage of Student Soring "Approaches Spectations"

 D) Percentage of Student Soring "Approaches Spectations

 B) Percentage of Students Soring "Reveal Expectations

 P) Percentage of Students Soring Tesceds Expectations

 P) Percentage of Students Soring Tesceds Expectations

 C) Percentage of Students Soring Tesceds Expectations

 C) Percentage of Students Soring Tesceds Expectations

 D) Students Soring Tesceds Expectations

 C) Percentage of Students Soring Tesceds Expectations

 D) Students Soring Tesced Supercentage Security Students Soring Tesceds Soring Tesced Students Student

ELA									
Grade	Α	В	С	D	Е	F	G	Н	1
6	97	22.7	51.5	21.6	4.1	25.8	77-3	514.3	88.0
7	99	25.3	32.3	30.3	12.1	42.4	74.7	588.2	99.5
8	100	21.0	27.0	43.0	9.0	520	79.0	632.1	98.1

Column Legend A Number of Student Tested By Densemage of Student Tested Pensemage of Student Tested Pensemage of Student Tested Pensemage of Student Student Student Students Pensemage of Students S

- Percentage of Students Scoring "Approaches, Meets, or Exceeds Mean (Scale Score) for the total group of students Standard Deviation (Scale Score) for the total group of students

Math									
Grade	Α	В	С	D	E	F	G	н	1
6	97	44.3	41.2	11.3	3.1	14.4	55.7	468.9	73.6
7	99	26.3	51.5	15.2	7.1	22.2	73.7	536.9	73.9
8	100	26.0	54.0	13.0	7.0	20.0	74.0	571.6	69.9



Science									
Grade	Α	В	С	D	Е	F	G	н	1
6	97	29.9	35.1	21.6	13.4	35.1	70.1	1645.3	16.0
8	100	23.0	35.0	35.0	7.0	42.0	77.0	1846.1	16.1

EDUCATON Social Studies Column Legend A) Number of Students tested B) Percentage of Students Scoring "Not Met" F) Mean (Scale Score) for the total group of students c) Percentage of Students Scoring "Met" G) Standard Deviation (Scale Score) for the group of students

Social Studies								
Grade	А	В	С	D	Е	F	G	
7	99	273	40.4	32.3	727	628.0	432	



School Improvement Council Officers

David Loftin

Lewisville Middle School Improvement Council Chair

Rachel Owens

Lewisville Middle School Improvement Council Co-Chair

Susan Hopper

Lewisville Middle School Improvement Council Secretary

Najja Lyle

Lewisville Middle School Teacher of the Year

Brian A. Edmond

Principal, Lewisville Middle School

Stephanie Barber

Assistant Principal, Lewisville Middle School