

# Hannah-Pamplico High School SIC Annual Report

2055 South Pamplico Highway, Pamplico, SC 29583 843-493-5781

https://hphs.fsd2.org/ Carol Hill, 2023-2024 Principal

# **Building SIC Vision and Purpose**

When Hannah— Pamplico High School Improvement Council (SIC) began meeting at the start of the school year, one group-awareness was that the SIC had been out of state-compliance in recent years. The group committed to establishing membership, by-laws, and meeting schedules in order to partner with integrity in the work of school improvement. Throughout the school year, the SIC has been active this year in a number of initiatives to support continuous improvement at Hannah Pamplico High School (HPHS) and Florence School District Two (FSD2). As the district went through Cognia evaluation this year, the SIC contributed to mission and vision and belief statement revisions. As the SIC looked at the HPHS report card data from last year, the SIC set several goals:

- Increase school-to-home communication
- Increase stakeholder participation in school report card surveys
- Build stakeholder understandings about the school report card data and factors that influence report card ratings
- Support school initiatives related to graduation and college and career readiness


Because of SIC involvement, the school increased its parent notifications regarding attendance and grades. These initiatives served to improve student attendance and passage rates. Suggested student incentives resulted in a quarterly recognition of students for honor roll and high-attendance and monthly recognition of students of the month. A local restaurant owner agreed to sponsor the student of the month initiative. SIC feedback regarding online and dual-credit options resulted in HPHS increasing its flexibility of in-house offerings and keeping parents better informed as to student progress. Some of the measurable results of this work are shared on page 2 of this document.

### **School Improvement Council 2023-2024**

Latausha McNeil, Chair Elected Isabella Davis, Vice-Chair Elected Jill Ard, Secretary Elected Kevin Boyle Elected **Diamond Davis Appointed** Wade Holt Appointed Kimberly Jenkins Elected Shep Stone **Appointed** Mallory Tisdale Elected Jordan Ward, Asst. Prin. Ex-Officio Carol Hill, Principal Ex-Officio

### A Personal Message from the Chair

I would like to welcome you all to come and be a part of our SIC. We would love to have you here with us. We welcome your thoughts, opinions, and input on how we can improve our school and community. We are in a good growth cycle right now. Come help us continue our growth and progress!

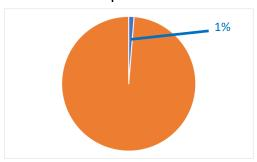


FSD2 vision statement that SIC helped revise: All students in Florence County School District Two will graduate with the knowledge, skills, and civic-mindedness needed for success in college, careers, and a globally competitive economy.

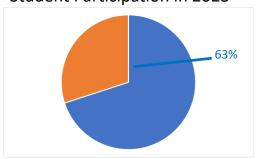
## Some SIC Results...

The SIC helped increase the number of stakeholders participating in school report card surveys, this year over last by conducting a campaign that included emails, Facebook postings, word-of-mouth, and QR code distribution in car lines and ball games. The charts below reflect increases achieved.

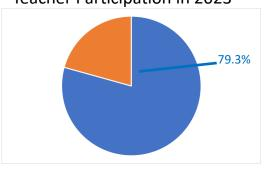
# Parent Participation in 2023



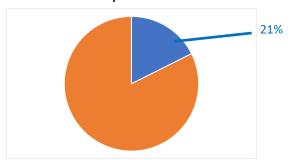
Student Participation in 2023



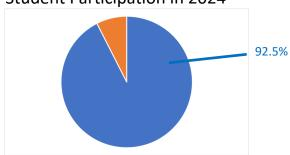
Teacher Participation in 2023



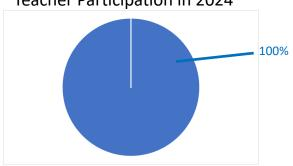
Parent Participation in 2024



Student Participation in 2024



Teacher Participation in 2024



As a comprehensive high school with on-site career technical education certification offerings, HPHS values career-readiness. SIC focused attention on, and helped clarify avenues for students becoming college and career ready. Part of this work involved contributing to the writing of a WIOA-funded Local Workforce Grant for student internships. All of this contributed to another area of notable improvement for the school in the 2023-2024 school year which has been an increase in the number of graduates who have earned the status of College and/or Career Ready. The chart below reflects that increase to-date over last year.

| Report Card Criteria          | 2022-2023  | 2023-2024<br>(As of April 2024)  | Projected % of Score<br>on Report Card |
|-------------------------------|--|--|--|
| College & Career<br>Readiness | College-Ready: 28.9%<br>Career-Ready: 47.4%<br>College & Career: 21.1% | College-Ready: 41.3%<br>Career-Ready: 74.7%<br>College & Career: 38.7% | 19%                                    |