### **Burton-Pack SIC Members**

Dr. Sarah G. Smith – Principal
Wendy A. Fanning—Liaison
SIC Chair— Tanisha Speaks
J. Carissa LouAllen Family Engagement
Specialist
Shelia Salters- Teacher
Terry Wood—Teacher
Donnita Baccous—Parent
Foremicko Guinyard—Parent
Gregory Davis—Community Member
Edna Samuel-Community Member

The School Improvement Council of Burton-Pack Elementary School has prepared the Annual School Report for all stakeholders. The report reviews the academic gains made last year by reviewing last year's test scores and uses this data to effectively outline an improvement plan for the current academic year. Enclosed you will find details of the progress made toward accomplishing the targeted goals in 2018-2019, as well as the desired results for student learning that have been prioritized for this school year. If you have any questions about the information summarized here, please contact the following individuals:

> SIC Chair Sarah G. Smith, Principal

### **School Achievements**

### **CLUBS AND ACTIVITIES:**

Student Council

Music

Art

Physical Fitness

Girls Excelling and Moving Successfully (G.E.M.S.)

### **SPECIAL PROGRAMS/EVENTS:**

Gentlemen of Distinction

Fourth-grade Male Mentoring Program
Comprehensive Remediation Program (3-5)
Barron Academy Childcare
Save Our Sons
Literacy and Lunch
The Love Of Reading
Community Reading Partners

### **Purpose of this Report**

"This Report is issued by Burton-Pack School Improvement Council in accordance with South Carolina law to share information on the school's progress in meeting various goals and objectives, the work of the SIC, and other accomplishments during the school year."



### **BURTON-PACK ELEMENTARY SCHOOL**



# SIC ANNUAL REPORT TO PARENTS 2018-2019

111 Garden Drive Columbia, SC 29204 Office (803) 691-5550 Fax (803) 691-5555



Richland One School District does not discriminate on the basis of race, religion, color, handicap, sex, age, lineage or national origin in its programs or activities.

## **Additional Information**

School Demographics
Enrollment 414
41 Certified Staff
94% African American
4% Hispanic
0% White
2% Other

### Recognitions

1st Place in MLK Food Drive RCSD1 Permanent Art Collection

Bronze Gold Healthy school Award

Fruits and Vegetable Award

### **Fitness Bowl**

2015 (3rd), 2016 (2nd), 2017 (4th), 2018 (4th)
District Miss Fitness

Jump Rope for Heart

Walk for Life Award

# Action-Based Learning Labs and Kinesthetic Classrooms

Burton-Pack Elementary School is ENGAGING MINDS THROUGH MOVEMENT!" Movement forces oxygen and glucose to the brain and prepares the brain for learning. Burton-Pack has two action-based learning labs and one kinesthetic classroom where students are able to learn through movement.





### **Student Achievement**

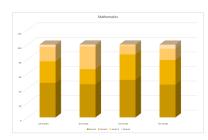
# 2018- 2019 SC Ready

ELA


2018– 2019 SC Ready Math

2018 SC PASS Social Studies

II Grades	3rd Grade	4th Grade	5th Grade
49.6	41	58.1	50
30.4	38.5	18.9	33.3
17	19.2	17.6	13.9
2.4	4.2		2.0



All Grades	3rd Grade	4th Grade	5th Grade
47.3	45.5	51.4	45.1
29.7	20.8	35.1	33.8
19.8	31.2	12.2	15.5
3.2	2.6	1.4	5.6




2018 SC PASS Science

All Grades	4th Grade	All Grades	5th Grade
39.7	39.7	55.6	39.7
26	26	34.7	26
30.1	30.1	9.7	9.7
4.1	4.1	0	0

## SIC Annual Goals for 2019 - 2020

### Instructional Goals

By 2021 the percentage of students "passing"



SCPASS in
Science will
increase by
5% from the
baseline
data percent
of passing in
2019

 By 2022 the percentage of students "passing" SCPASS in Social Studies will increase by 5% from baseline data percent of passing in 2019

(Due to the Covid-19 pandemic data from the 2018-2019 school year will be used as baseline data.)

- By May 2021, students in grades 1-5 will increase their reading performance by 30% as measured by STAR assessment.
- By May 2021, students in grades 1-5 will increase their math performance by 30% as measured by STAR assessment.
- Increase Parental Involvement by 5% from the 2019-2020 data.
- Teacher **Professional Development training in virtual learning** will be 100% proficiency
- Increase Average Daily **Attendance** by 5% from 2019-2020 data.
- Reduce Truancies by 10% from 2019-2020 data.